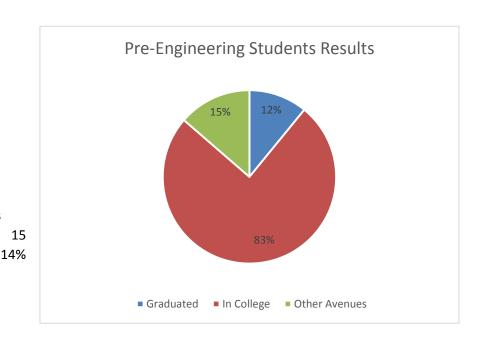
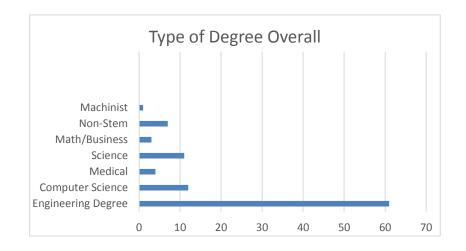
Telephone Survey Graduated Pre-Engineering Students Conducted Fall 2013

Total Number of Graduated Students	399
Number Surveyed	110
Percent Surveyed	28%

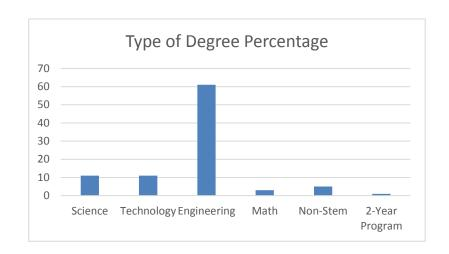
			Other
Description	Graduated	In College	Avenues
Pre-Engineering Students	12	83	
Percentage	11%	75%	1
Type of Degree in Relation to Education			
Engineering Degree	8	52	
Computer Science		9	
Medical		4	
Science	1	9	
Math/Business		3	
Music Engineering		1	
Non-Stem		7	
Machinist	1		
Automotive Tech	2		

Pre-Engineering Students	Type of Degree Overall
Engineering Degree	61
Computer Science	12
Medical	4
Science	11
Math/Business	3
Non-Stem	7
Machinist	1

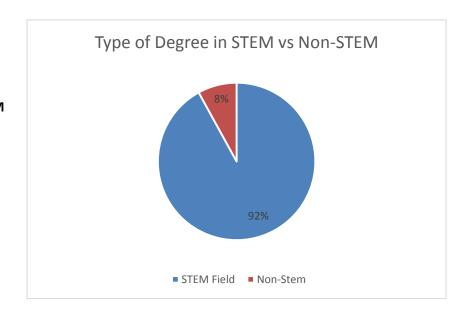




Pre-Engineering Students	Туре	Type of Degree Percentage	
Science		11	12%
Technology		11	12%
Engineering		61	66%
Math		3	3%
Non-Stem		5	5%
2-Year Program		1	1%
	92	92	



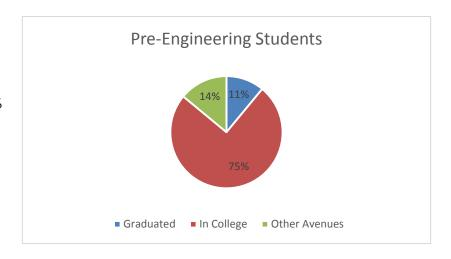
Pre-Engineering Students	Type of Degree in STEM vs Non-STEM
STEM Field	92%
Non-Stem	8%



Description Graduated In College Avenues

Pre-Engineering Students 11% 75% 14%

Percentage



Pre-Engineering Students	Type of Degree	
Science	12%	11
Technology	12%	11
Engineering	66%	61
Math	3%	3
Non-Stem	5%	5
2-Year Program	1%	1
		92

